DRIVERS BRIEFING KZ2 DOC 3.11









Important details of this event are written in the Official Briefing Notes; you will find it in the driver kit, please read it carefully.

BRIEFING NOTES IN ENGLISH & ITALIAN



THE OFFICIALS DURING THE EVENT



Chairman of the Panel Mrs. Paola Acerbi

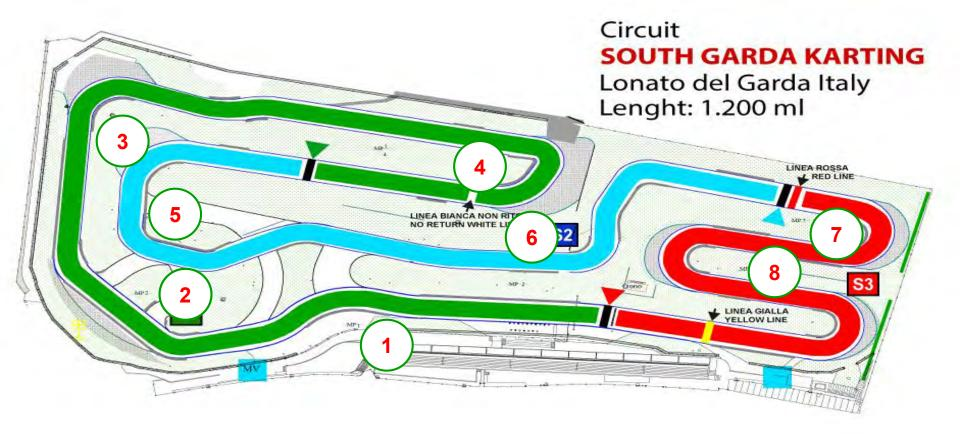
Technical Delegate Mr. Marcello Somera Chief Medical Officer Dott. Leonardo Graziano

Race Direction Mr. Pasquale Lupoli Mr. Marco Carlino





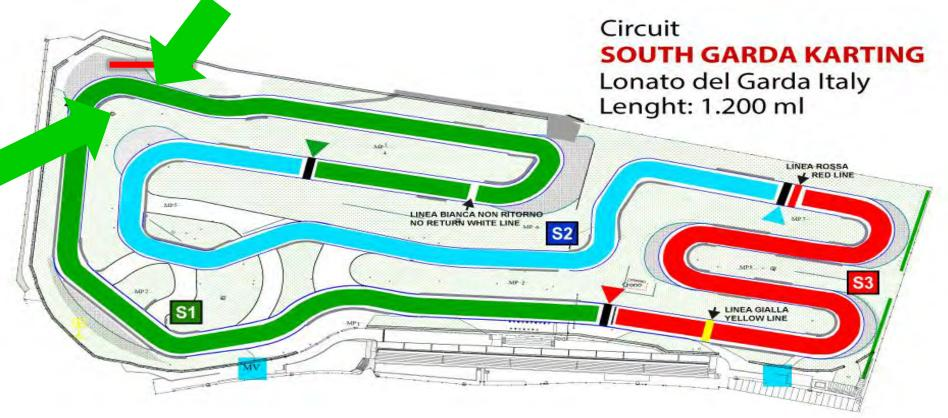




Side of the Pole Position – LEFT 8 Marshall Post

PRACTICE START AREA AFTER THE CHEQUERED FLAG ONLY-OUT OF RACING LINE







START PRACTICE









Manches:

Repechage:

Prefinal:



<u>12 Laps</u>

<u> 16 Laps</u>

20 Laps

Final:













You must use <u>YOUR</u> Transponder during <u>each</u> <u>session</u>!!

(Practice, Warm up, Qualy, Heats and Final)













If you don't use the transponder

REPAIR AREA IN



REPAIR AREA



REPAIR AREA OUT



Retake the track out the limit of the corner White Line is the limit for the start



Matar





In accordance to the timing, 1 Qualifying Practice session is scheduled. (06 MINUTES)

If a Driver stops in the Repairs Area or in the Servicing Park, it will be <u>final</u>. He/she shall not be allowed to start again.



ARGA VECAV





hất (hất (hất (hiệt

QUALIFYING PRACTICE SESSIONS:

-Forbidden to obstruct other drivers -Forbidden to slow down and wait for other drivers -Get on the track and try to set the best time immediately







Manches – Final

The Assembly Area close 5' minutes before the Start









Before the start of Manches/Final

No working tools in assembly area!
Only tyres pressure is allowed!

The Assembly Area close 5' minutes before the Start!





INFORMATION Sporting Regulation



STARTING PROCEDURE

• If a Driver starts from the Assembly Area after the intervention of a Mechanic, he will take the start from the back of the formation, irrispective of the number of the Formation Laps.





SALEN SALEN

Starting Procedure

Formation Lap



-No Stops

-No overtake the poleman

- -No practices for the start
- -No excessive tyres warming



- If a Driver is unable to start, he must remain in his kart and notify this situation by raising his arm. In this case an additional formation lap may be granted.
- The driver will take the start from the back –last position







Starting Procedure

J Warm up lap: normal track layout

J Formation lap: short cut P7



SHORT CUT ONLY FOR FORMATION LAP EA.

.

-







SHORT CUT MP7 ONLY FOR FORMATION LAP







Penalty – Starting Procedure

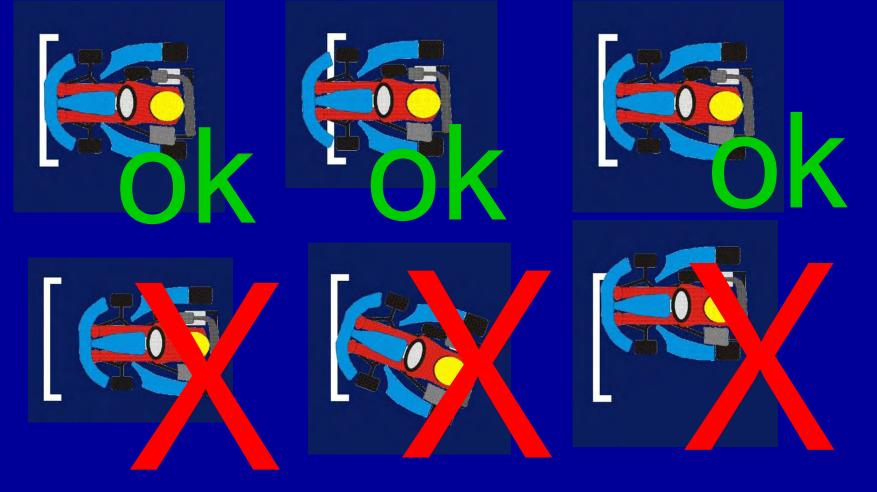
Jump Start Penalty: Minimum 5 seconds



STARTING PROCEDURE




CORRECT AND INCORRECT POSITIONS:














Starting Light Sequence









Starting Light Sequence






LIGHTS OFF:

Extra Formation Lap





NEUTRALISATION DURING A HEAT / RACE



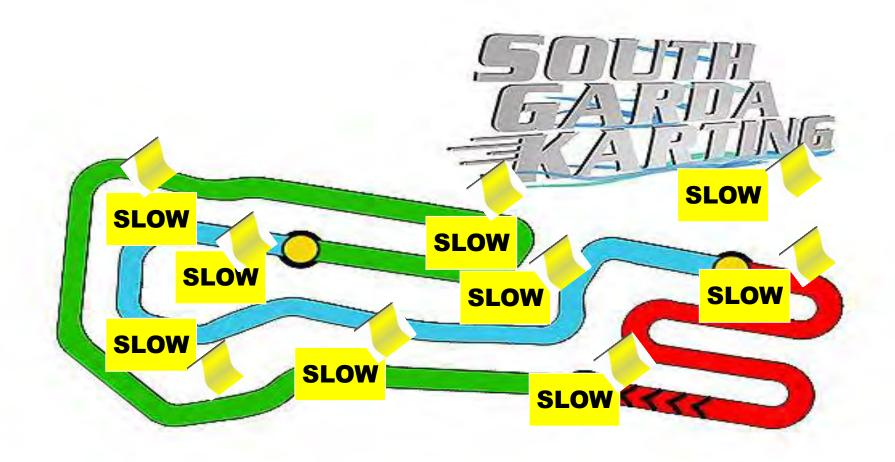


Slow Procedure

SLOW

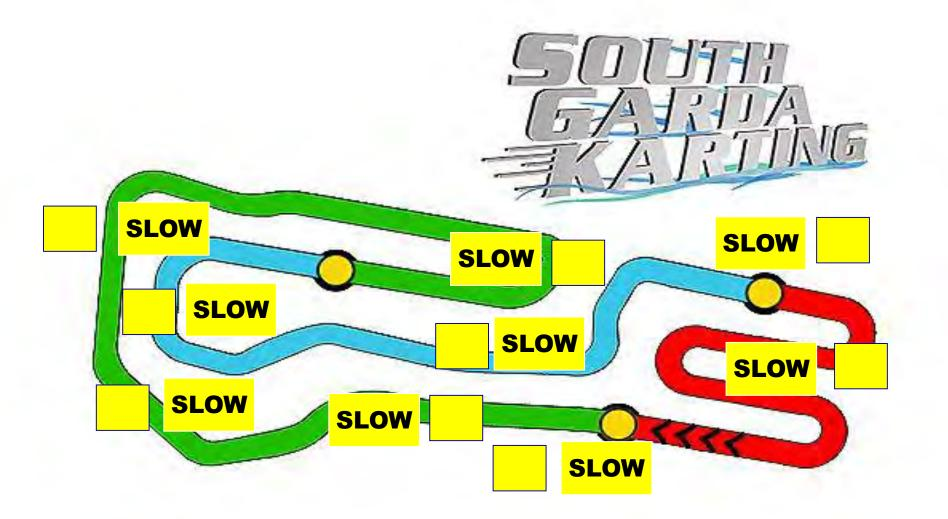
One single Line behind the Leader
No overtake
Slow Speed

Slow Procedure



Neutralisation boards and waved yellow flags

Last lap of Neutralisation phase




MOTIONLESS YELLOW FLAGS AND SLOW BOARDS

SLOW PROCEDURE – Last Lap



Restart and end of Neutralisation phase



REMINDER: INCREASE SPEED GRADUALLY! OVERTAKE BY RESTART IS ONLY ALLOWED AFTER CROSSING THE LINE!!!!







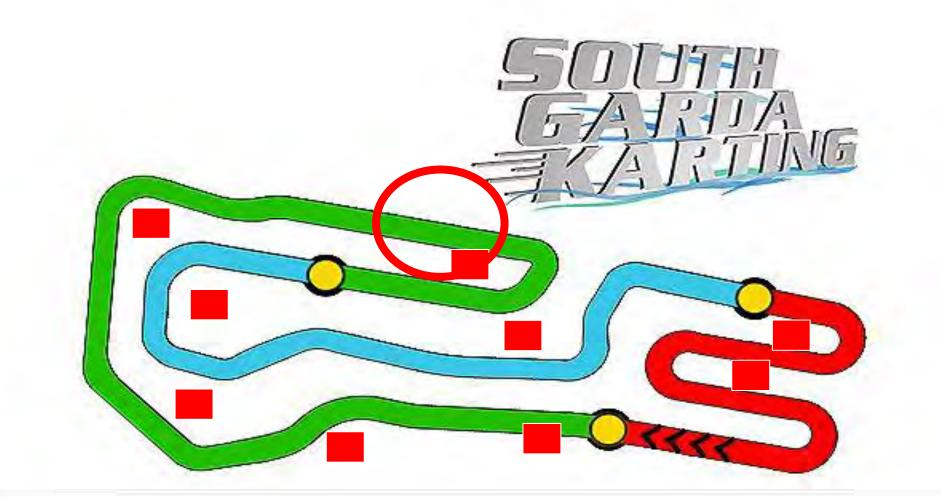


h) Each lap completed during the neutralisation will be counted as a racing lap.

i) If the race finishes during the neutralisation, the karts will take the chequered flag as usual, without being allowed to overtake.



RED FLAGS



With slow speed back to the Servicing Parc or near MP n. 4 and <u>STOP</u>

RED FLAG - RESTART



- Race stopped less 2 Laps Restart original starting grid and original race distance
- Race stopped after 2 laps Less 75%
 ON TRACK: NO REPAIRS, OR EQUIPMENT CHANGES, NO NOSE RE-SET UNTIL CHECKED BY OFFICIALS!!!!!

Restart under SLOW Procedure









VIDEO CONTROL











- Race hard but fair! Respect each other!
- Video Race Control for behavoiur on track!
- Black Flag is a possibility!







DIGITAL BOARD + FLAG/BOARD AT TRACKSIDE




















FLAGS & LIGHTS














OVERTAKING IS FORBIDDEN IN THIS AREA Yellow Flag/Green Flag









Only in 1 LAP to go Into the repair area!












- DURING THE FINAL ONLY
- LEAVE THE CIRCUIT GO TO PARC FERME








FRONT FAIRING

Cik- Fia regulation







NO PRIVATE ON BOARD CAMERA

On kart and on the helmet is forbidden

BREAKDOWN: PUSH YOUR KART OUT OF THE TRACK IN A SAFE POSITION





Only for the Final starting Grid on Track



 In the case of a "WET RACE", the choice of tyres will be left to the appreciation of the Drivers
 The Race Director reserving the right to use the Black Flag if he deems that a Driver's kart is fitted with the wrong set of tyres and that the Driver is too slow and dangerous for other Drivers .The use of "SLICK" tyres is therefore mandatory in any other case .



- In the case of a "WET RACE", the qualifying heats, Super Heats and Final can last up to 20 minutes plus one lap. When the time limit is reached the LAST LAP board will be shown to the leader and on the next lap the checkered flag will be waved.
- Art 6.5 RDS Karting Aci Sport 2023





- NO START UP OF THE EINGINES IN THE
 PADDOCK AND IN THE RESERVED AREAS
 FROM THE END OF SPORTING CHECKS!
- OFFENDERS WILL BE REPORTED TO THE STEWARDS.







OFFICIAL NOTICE BOARD

OUTSIDE THE STEWARDS OFFICE AND VIRTUAL ON: WWW.TROFEODELLEINDUSTRIE.IT







 It's forbidden to circulate in the paddock and on the track with scooters, bicycles and similar!! Offenders will be reported to the stewards.







If you have any questions ask to the Officials of the event.

We wish you a very good meeting!